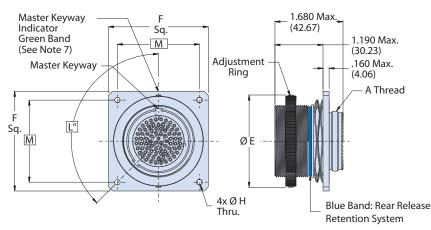
253-016 AND 253-017

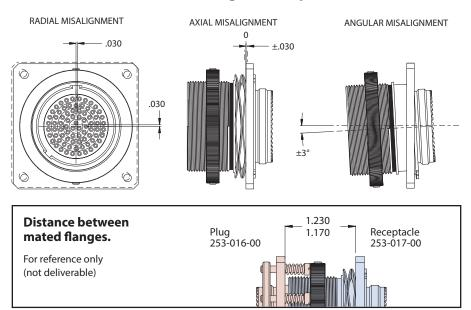
SuperNine®

Space-grade, blind-mate connectors MIL-DTL-38999 Series III Type Space-Grade Connectors Plug and receptacle pair with misalignment accommodation

253-017 REAR PANEL MOUNT RECEPTACLE WITH ADJUSTABLE ZERO SEPARATION FORCE AND MISALIGNMENT ACCOMMODATION

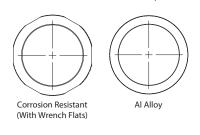


253-017 Misalignment Capabilities



Recommended Panel Cut Out

Adjustment Ring Geometry and Material Options Contact manufacturer for other options



NOTES:

- 1. 253-017 mates with 253-016 fixed series.
- 2. Distance between mated mounting flanges: 1.170/1.230. Consult manufacturer other distance between mounting flanges is required
- 3. Separation force is adjustable \pm 5 lbs when mated with 253-016 and 253-017 pairs have adjustable separation force of \pm 5 lbs
- 4. See Space-Grade guidelines material, in this section, for outgassing/screening options available
- 5. Spares: pin or socket contacts IAW AS39029 or per Glenair part number if controlled force contacts
- 6. Contact factory for PC tail versions
- 7. Material/finish
- Shell (016 and 017), ring (017), retainer ring (016): see P/N development, finish
- Wave spring(017), springs and spring retainer (016): CRES/ passivated
- Insulators: high grade rigid dielectric/N.A.
- Seals: fluorosilicone blend/N.A.

© 2017 Glenair, Inc • 1211 Air Way, Glendale, CA 91201 • 818-247-6000 • www.glenair.com • U.S. CAGE code 06324 • Space Mechanisms Catalog Dimensions in Inches (millimeters) are subject to change without notice.