The widest range of mission-critical interconnect technologies in the world



Series 20 Super-Twin Modular Composite Dual-Gang Connector

Series 20 Super-Twin

High Performance • Miniaturized • Modular

- Reduced size AND WEIGHT
- Lightweight composite or aluminum shell
- Integral backshell
- Modular inserts support a wide variety of short, 39029 Series II type contacts
- Polarization both shell and inserts
- Center jackscrew self-locking hardware
- Meets the highest performance requirements for rack-and-panel modular systems





Series 20 Super-Twin Plug and Receptacle Shell

Summary

- Lightweight composite or aluminum
- Integrated 45° and 90° strain relief options
- Clamshell design for easy entry
- Tight tolerance tongue and groove for superior EMC
- Industry standard strain-relief and cable shield termination
- Extremely low bonding resistance
- Polarized shell
- Self-locking hardware
- Drop-in replacement for legacy connectors
- Slots sized for fully populated inserts







Key to Series 20 Super-Twin Package Size Reduction: Short Contacts

From Size #23 Signal to #8 Quadrax to Fiber Optic Termini



Qualified SAE-AS39029 and proprietary contacts with Guaranteed mating and performance





Series 20 Super-Twin Modular Inserts

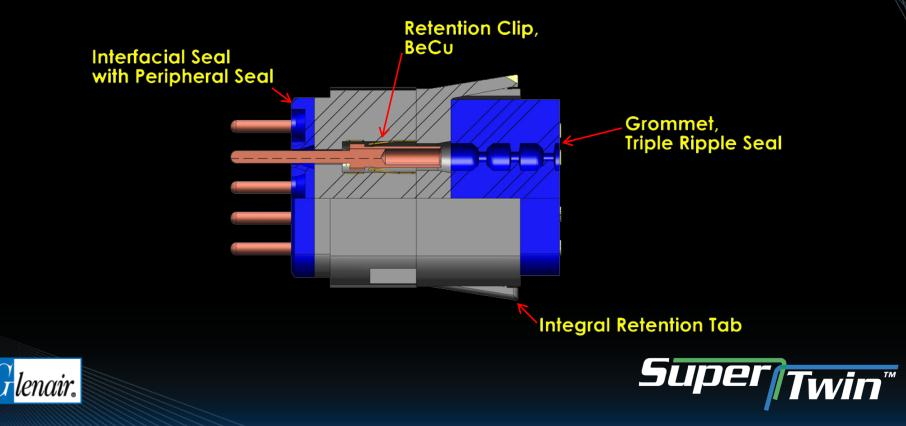
FAST, Snap-in-Place Retention System

- Flexible harness design
- Fast assembly and repair
- Hybrid contact layouts
- Environmental seals
- Keyed, keystoned inserts
- Industry-standard material

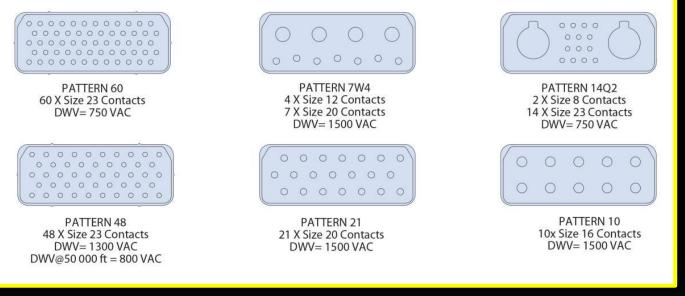




Series 20 Super-Twin Pin Insert: 200-005



Series 20 Super-Twin Insert Arrangements With Size #23, #20HD, #12, #16 and #8 Contact Cavities







Series 20 Super-Twin Part Number Development

Pin and Socket Inserts

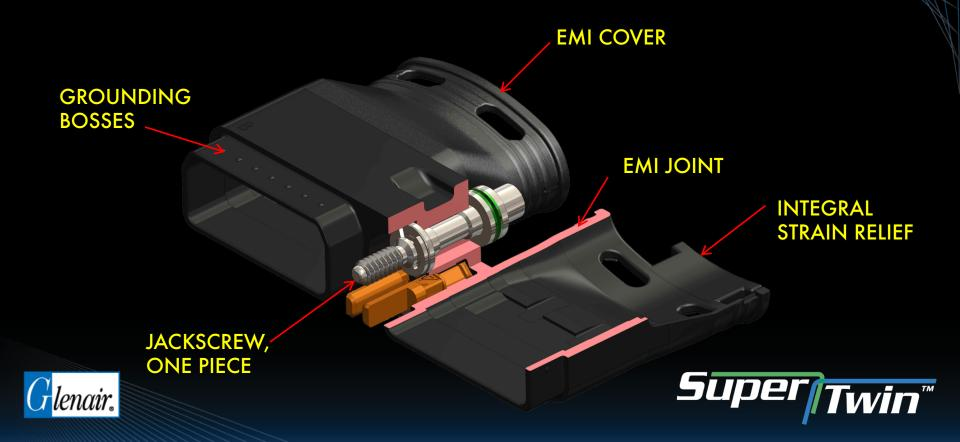
	How To Order - Inserts				
Sample Part Number	200-005	Ρ	2	-60	Α
Series 20 Modular Connector	200-005 Pin Insert 200-006 Socket Insert				
Pin/Socket Insert	P = Pin Insert, S = Socket Insert				
Size	Size 2				
Insert Pattern	60 = 60X #23 contacts	0000000			
Polarization	A, B, C, D, E, F, G, H (must match with shell pole	arizatio	n)		_

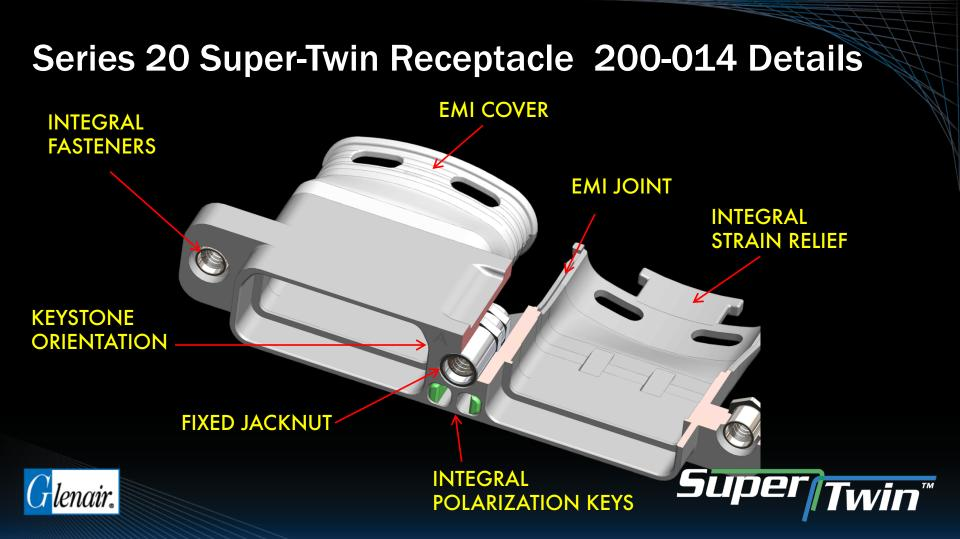
Super

win™



Series 20 Super-Twin Plug 200-013 Details





Series 20 Super-Twin Plug and Receptacle Shell

Summary

- Lightweight composite or aluminum
- Integrated 45° and 90° strain relief options
- Clamshell design for easy entry
- Tight tolerance tongue and groove for superior EMC
- Industry standard strain-relief and cable shield termination
- Extremely low bonding resistance
- Polarized shell
- Self-locking hardware
- Drop-in replacement for legacy connectors
- Slots sized for fully populated inserts







The widest range of mission-critical interconnect technologies in the world



Series 20 Super-Twin Modular Composite Dual-Gang Connector