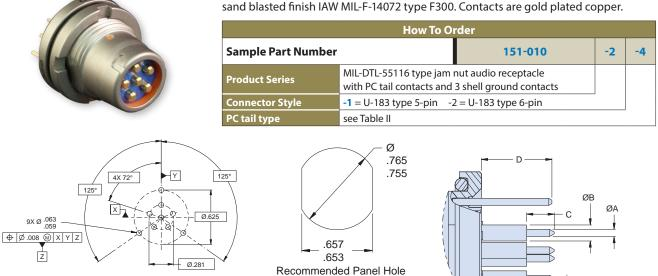
## Jam Nut Audio Receptacle with PC Tails and 3 ground pins

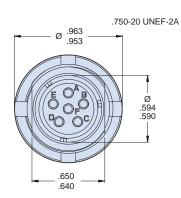


151-010





PCB HOLE LAYOUT
(151-010-2-X SHOWN)
Angular position of PCB tails is ±2°.
PCB layout will accommodate this tolerance.



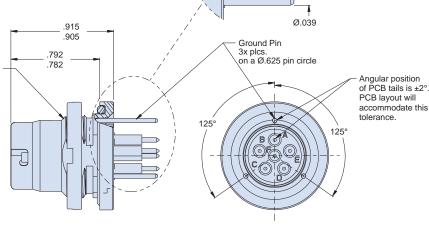


Table II: PC Tail Dimensions				
Dash No.	Ø A	Ø B	С	D
-1	.040	.089	.115	.169
-2	.040			.437
-3	.028	.089	.188	.590
-4	.028	.089	.125	.194
-5	.028	.089	.208	.257
-6	.040	<del></del>	<del></del>	.110
-7	.028	.089	.150	.437
-8	.030	<del></del>	<del></del>	.120
-9	.028	.089	.140	.390
-10	.040	_ <del>/</del> _	-	.744
-11	.030			.564
-12	.040			.110
-13	040			900

## Spanner Tool Spanner tool with socket drive attachment for all Series 151 and 152 55116 receptacles