Qwik Connect

OCTOBER 2014 • VOLUME

8

NUMBER

In This Issue:

GLENAIR



Glenair.

Series III Style Connectors

QwikConnect

THE EVOLUTION OF **MULTI-PIN ELECTRICAL CONNECTORS**— FROM 5015 TO 38999

B-17 Boeing Flying Fortress: an early MIL-C-5015 application environment

The evolution of multi-pin circular electrical connectors used in harsh environmental conditions such as military aerospace began with the MIL-DTL-5015—formerly known as MIL-C-5015— employed in US and NATO military systems since the 1950s. This connector family, perhaps due to the simplicity of its design and its wide range of power and signal contact arrangements, became a universal standard. Originally outfitted with a threaded mating interface, solder cup wire terminations and displacement rubber contact retention, this standard density connector has been used in applications as diverse as geophysical exploration and combat fighter jets for well over 60 years.

Today the venerable 5015 provides reliable electrical and mechanical capabilities for equipment where durability and low cost is important. But due to its size, weight and lack of next-step design

features (such as multi-key polarization and support for smaller contact sizes), incorporation of the 5015 into new application designs is now limited to fields such as mass transit and industrial robotics.



Circular connectors can be grouped into standard, miniature and subminiature families. These groupings reflect the relative package density, and supported wire / contact sizes of popular series, as well as the technical evolution of connectors over the past 70 years. The standard group includes the venerable 5015, 22992 and the 28840 shipboard connector. Miniature circulars include the 26482 and 83723 (see opposite page). 38999s are the only significant subminiature circular connector. The series was originally released in October of 1966.

lying Fortreso

The next step in the evolution of multi-pin connector motivation. New avionics technology and a more sophisticated performance occurred with the introduction of the "systems" approach to interconnect design, as well as increased MIL-C-26482, a lighter weight, higher-density cylindrical utilization of printed circuit boards with direct connector connector that accommodated smaller wires and contacts up mountings was an additional motivating factor. to #20 AWG. The MIL-C-26482 Series II was available with crimp PC tail versions of D38999 allowed designers to mount their contacts, EMI/RFI grounding and improved environmental boards directly to box I/O connectors. As electronic system sealing. Compared to the 5015, these slightly higher-density designs became more complex, so did the interconnect "miniature" cylindrical connectors were more suited for military requirements. For example, the need for improved reliability and commercial applications that were themselves evolving of PC board solder joints led to innovations with standoffs, with expanded communications and avionic technologies. dual flanges, threaded standoffs and so on. Performance Rear-release crimp contacts, for example, allowed for easier requirements also changed due to higher shock applications, termination and repair than solder cups and a wider range of more sensitive micro-electronics, increased susceptibility to shell styles and mountings translated to greater flexibility in electromagnetic interference and lightning strike, advancing interconnect system design. The evolution to smaller crimpsignal speeds and data transmission rates. contact connectors was also necessary due to increased sophistication in electronic systems—away from individually-Offered in four mating styles (low profile and scoop-proof wired point-to-point production breaks to more modular bayonet, triple-start and breech-lock) the D38999 answered platforms that utilized sealed box technologies. virtually every requirement of the 1970s era military and commercial aerospace industries, for both general duty and severe applications including:





Series I

MIL-DTL-26482 Series II





MIL-DTL-83723

MIL-C-26500

Miniature connectors, including both crimp and solder versions of MIL-C-26482, were introduced to accommodate smaller wire sizes down to #20 gage and address requirements for better sealed and shielded interconnects integrated into modular electronic boxbased systems

MIL-DTL-38999

The MIL-C-5015 and the MIL-C-26482, together with numerous derivative and off-shoot connectors, basically ruled the electrical wire interconnect system until the 1970s, when the sub-miniature MIL-DTL-38999 was introduced in a major move to upgrade the versatility and performance of separable connectors used in military aerospace applications. Like the evolution to the 26482, reduced package size and increased contact density down to size #22 gage was a primary

- Smaller size, higher density contact arrangements (as small as #22 AWG)
- Superior environmental resistance due to improved grommets and diaphragm contact seals
- Improved mating—especially in the triple-start Series III—including anti-vibration and shock ratcheted coupling
- Hybrid contact arrangements supporting both standard and high-density power and signal requirements
- Controlled accessory interface with metric threads
- Broader range of conductive and non-conductive finishes
- Five key/keyway polarization

Series I Scoop-Proof Bavonet



Series II Low-Profile Bayonet

Series III **Triple-Start**

> Series IV **Breech Loc**

The MIL-DTL-38999 series was originally released in October of 1966. Subsequent releases introduced threaded and breechlock connectors (Revision G, December 1977). The first QPL was awarded in 1981 and composite-class Series III (Revision J) was introduced in April of 1990.

3

QwikConnect

F-35 Joint Strike Fighter: a modern MIL-DTL-38999 application environment

Interestingly, with the exception of the composite thermoplastic versions of the

D38999 Series III introduced in the early '90s, the ongoing development of the multi-pin cylindrical essentially came to a halt with the broad standardization that came with the subminiature MIL-DTL-38999. And certainly this connector series. with its precision machined shells, robust sealing technologies, wider range of available backshells and accessories has done the job when it came to that generation's aircraft and groundbased technologies.

FAST-FORWARD TO 2014

But here we are in 2014. And while ultra-miniature interconnect innovations such as the Glenair Series 80 Mighty Mouse have certainly done a job for today's generation of space vehicles, drones, tactical robots, and composite aircraft, there is still no more ubiguitous connector in service than the MIL-DTL-38999. Despite the proliferation of high-speed data protocols, in-flight entertainment systems, space-grade interconnect applications, small-form-factor unmanned vehicle requirements and more, the same basic 38999 connector—with its proven performance from over 40 years of service—is still the unquestioned standard of many industries.

But that doesn't mean the evolution of the technology has completely stood still. Glenair, among others, has continued to develop commercial derivatives of this military standard connector series to meet the evolving needs of OEM aircraft and equipment manufacturers-plus the multitude of nonaerospace customers and applications that have selected the D38999 as their go-to high-performance connector.

Shielded contact technology such as Quadrax and El Ochito®, for example, did not exist—nor did the high-speed data networks that require their advanced performance—when the connector series was originally developed in the 70s.



El Ochito[™] Ethernet contact

Ouadrax transceiver contacts high-speed shielded

Other requirements, such as integrated EMI filtering, were extremely rare in the avionics platforms of 70s era aircraft. Not so today. And as OEM technology has advanced (ref: Joint Strike Fighter, 787 Dreamliner, MQ Predator, etc.) the need for advanced versions of D38999 interconnects has likewise advanced. Higher processing speeds to handle the complex signal intelligence and networked warfare, to cite just one example, requires connector technology capable of handling higher data rates and surviving in increasingly harsh

application environments. But often these evolutions fall into the realm of custom and bespoke solutions: sole source, noncatalog offerings with big minimum orders, attached NRE costs, and long-lead times. The technology has been available. but in business models at the polar extreme of "commercialoff-the-shelf."

INTRODUCING: GLENAIR SERIES 23 SUPERNINE®

This then was the background for the development of SuperNine®, the Glenair advanced MIL-DTL-38999 Series III derivative connector with better-than-QPL performance. Glenair distilled four decades of custom, one-off development work to create a connector series that perfectly matches the high expectations and requirements of today's military aircraft, commercial aircraft and other industries. From advanced product features to the best availability of any 38999 supplier, Glenair SuperNine® has evolved the 1970s era 38999 into a high-performance interconnect solution with advanced sealing, EMC compatibility, rugged durability and versatility.

Today's EWIS engineers and designers want interconnect technologies that face SWaP—size, weight, and power consumption-head-on. Manned and unmanned aircraft designers want solutions that aggressively address material choices and its direct relationship to aircraft all-up-weights and payload. System designers demand better mechanical solutions to connector-to-PC board mounting, easier and faster shield termination, improved corrosion resistance, and more.

The Series 23 SuperNine[®] advanced performance connector series speaks specifically to these requirements. SuperNine® rolls up many of the technology advances Glenair has for years pioneered in our environmental, hermetic, and filter connectors into a comprehensive high-performance connector series. SuperNine[®] combines advanced plating, sealing and other high-performance features including:

- 1500 mating cycle advanced durability contacts
- Integrated EMI shield banding porch
- High-durability anti-vibration coupling
- IP68 (mated condition) sealing
- Tight-tolerance composite shell fiber-optics
- Multiple COTS PC tail shell configurations
- Crimp contact hermetics

• Corrosion-resistant finishes and coupling nut design SuperNine[®] is intermateable with all industry-standard D38999 solutions and accommodates Glenair's broad range of connector designator "H" backshells, protective covers, shrink boots and lightweight composite accessories.

This issue of QwikConnect highlights the most important features and advantages of the Glenair SuperNine. Complete

QwikConnect • October 2014

data sheets are supplied for each class of connector in the series—from our advanced performance environmental to our other COTS solutions including high-speed, hermetic, EMI/ EMP filter, fiber optic, ruggedized field RJ45 and USB and more. These advanced connector solutions are all available now from Glenair with the best lead times and customer service available in the interconnect industry, including same-day delivery on hundreds of popular part numbers.



SuperNine[®] environmental series connectors may be specified to undergo bakeout and thermal vacuum outgas processing IAW MIL-DTL-38999 Class G

Note on Outgassing

Space flight equipment requires low-outgassing components in order to prevent degradation to optics and other sensitive instruments. The space industry has adopted a standardized test procedure, ASTM E595, to evaluate outgassing properties. The MIL-DTL-38999 specification Class G also details specific TVM and CVCM values. In Glenair's 429J process, for example, connectors and connector materials are heated to 175° C at a vacuum of 5 X 10⁻⁵ torr for 48 hours. Items under test are then weighed to calculate the Total Mass Loss (TML), which may not exceed 1.0% of the total initial mass. A collector plate is used to determine the Collected Volatile Condensable Material (CVCM), which may not exceed 0.1% of the total original specimen mass. Glenair is able to offer both NASA as well as D38999 Class G bakeout processes which assure all materials comply with their respective standards.


Note on Connector Material and Finish Options Some types of metals are prohibited for space flight. "Cadmium, zinc, chemically coated cadmium or zinc, or silver shall not be used as a connector or contact finish" (NASA EEE-INST-002 Instructions for EEE Parts Selection, Screening, Qualification, and Derating). NASA recommends electroless nickel or gold finish on connector shells and gold finish for contacts.

QwikConnect

PRESENT-DAY AND FUTURE APPLICATIONS DEMAND INCREASINGLY HIGH-PERFORMANCE INTERCONNECT SOLUTIONS

SuperNine[®] Perfectly positioned to meet the electrical and fiber optic interconnect system requirements of today's most demanding applications.

FIXED, MOBILE, AND SCIENTIFIC RESEARCH SATELLITES incorporate a demanding array of communication, navigation, and remote sensing equipment. Extremely high bandwidth forms of imaging place heavy demands on both electronics and interconnect cabling. Digital cameras, satellite radio, internet connectivity, not to mention the diverse needs of military applications, make the design and specification of connector technology for satellites and other space applications one of the most challenging application environments imaginable.



THE LATEST GENERATION OF UNMANNED VEHICLES demands strict attention to the size, weight and power attributes of interconnect wiring and cabling. Whether radio signal controlled or satellite controlled, drone systems require extremely robust EMI/RFI shielding. Equipped with C band line-of-sight and KU band satellite data links, as well as targeting systems, color cameras, variable-aperature daylight cameras, infrared electro-optical sensors and numerous other surveillance-related payloads, the modern military drone demands extremely high-levels of reliability and performance in its electronic systems. Hostile environment requirements such as high-altitude immersion, weapons vibration and shock, and corrosion resistance also place new demands on interconnect component performance.

> IN-FLIGHT ENTERTAINMENT SYSTEMS have a long history dating back to the live singers and piano bars on dirigibles such as the Hindenburg. Modern IFE systems, with their personal TVs, real-time interactive flight maps, games, audio, video, internet connectivity, and even passenger-to-passenger data communications obviously place significant demands on electrical and optical interconnect infrastructure. Miles of wire, the potential for voltage leaks and arcing introduce new complexity and safety concerns in the electrical interconnect wire systems serving passenger IFE. System demands for data throughput and speed require incorporation of specialpurpose contacts, protocols, and even electro-optical wire media.

> > QwikConnect
> >
> > October 2014

QwikConnect • October 2014

aviation.

ROBOTIC ROVERS SUCH AS THE MARS CURIOSITY represent a new and challenging benchmark for connectors, cables, and other interconnect technology. The NASA Mars Science Laboratory mission to investigate climate, geology, microbial life, habitability and other aspects of Mars was an unprecedented hurdle for interconnect system designers. Extremes in temperature—from -127° to +40°C— exposure to intense forms of radiation, and the extremes of vibration and shock during deployment are just three of the unique challenges faced by Curiosity. On board power systems and payloads—including radioisotope thermoelectric generators, cameras, chemical sensors, environmental monitoring systems, x-ray spectrometers, gas chromatographs and more—constituted an extremely complex and zero-fault-tolerant application environment.

THE BOEING 787 DREAMLINER is an 80% composite-by-volume aircraft, with an all-electric architecture. 787 designers replaced bleed and hydraulic power sources with electrically-powered compressors and pumps, completely eliminating pneumatics and hydraulics from engine starters, brakes, and other systems. Additional electrical technology such as electrothermal heater mats for wing ice protection, fly-by-wire control systems, LCD avionic displays, AFDX Ethernet networking are additional reasons why interconnect system design for 787-class commercial aircraft requires new and innovative interconnect technology. Reliability and performance, ease-of-assembly, durability, as well as unprecedented demands for high-speed data throughput and electrical power management make this system the most unique and challenging in all of commercial



SERIES OVERVIEW

SuperNine®

The advanced-performance **D38999 Series III connector**

SuperNine® is the industry's most complete and advanced D38999 Series III type connector family. From standard environmental-class connectors with improved durability and ease-of-use, to EMI/EMP filter connectors with innovative flange and PC tail termination configurations, SuperNine® offers military and commercial aerospace customers that have standardized on Series III technology the opportunity to improve interconnect system performance and resolve a wide range of persistent electrical, environmental, and mechanical performance problems-all with catalog connector solutions backed by Glenair's high-availability business model.

SuperNine® delivers improved durability, sealing, cost-of-ownership, ease of shield termination, a broader range of PC tail configurations, environmental

and hermetic bulkhead feed-throughs, connector savers, off-the-shelf EMI/EMP filter connectors and more-all supported with Glenair's well-established reputation for service, support, and fast turnaround.

Glenair SuperNine® connectors in action: in this example, a pair of our advanced fiber optic interconnects cabled-up in a turnkey, environmentally sealed point-to-point jumper

THE SUPERNINE® TECHNOLOGY PROMISE

- Across-the-board improvements in matingcycle and contact durability
- Advanced ease-of-use features such as integrated band porches and PC-Tail standoffs
- Advanced-performance improvements in every connector class—from filters to fiber optics

SERIES 23 **SuperNine**® **MIL-DTL-38999** Series III Type **Series Overview**

SuperNine[®] Environmental I/O, Cable and PCB Connectors



- Five different designs of printed circuit board connector standoffs
- IP68 level sealing in the mated condition

SuperNine[®] High-Speed Connectors



- El Ochito[®]: One full 1G/10G Ethernet channel per standard size #8 cavity Supported applications: 10/100/1G/10G BASE-T Ethernet, analog/digital video, 1553 databus and general RF or differential data transmission
- wire and termination hardware

SuperNine[®] High-Pressure Hermetic Connectors



- Pressure resistance to 32,000+ psi

SuperNine[®] Ruggedized RJ45 and USB Connectors



- Superior environmental sealing to IP67 compared to COTS solutions
- Full range of offerings for Cat6a Ethernet: Jacks, Plugs, PC tail and crimp
- High-temperature rated -40° to +125°C

SuperNine[®] EMI/EMP Filter Connectors



SuperNine[®] Fiber Optic Connectors



9

- Insert arrangements from 2 to 37 ways

© 2014 Glenair, Inc • 1211 Air Way, Glendale, CA 91201 • 818-247-6000 • www.glenair.com • U.S. CAGE code 06324

Now Available SuperNine[®] Advanced Performance MIL-DTL-38999 Series III Catalog



- Plug connectors with available nickel Teflon plating and banding porch Complete range of crimp receptacles with high-durability contacts
- High-durability, corrosion-resistant vibration and shock coupler
- Full range of hybrid insert arrangements incorporating size #22D signal contacts, plus size #12 and #8 keyed shielded contacts
- Turnkey Quadrax and El Ochito[®] solutions—from contacts to connectors,
- Glass-to-metal seal hermetics with sealing up to 1x10⁻¹⁰cc/sec
- DSCC gualified and derivative solutions with advanced mounting features
- Stainless steel, titanium, Kovar[®] and Inconel[®] shell material options
- Bulkhead feed-through and hull penetrator versions
- Insert-to-shell grounding for superior EMC continuity and shielding
- Advanced vibration and mechanical shock tolerance
- Planar, multilayer ceramic capacitive filters with and without TVS diodes
- C, L-C, C-L, and Pi filter electrical configurations
- Special high operating temperature solutions
- Industry's broadest range of capacitance: from 10 to 1,000,000 pF
- Fast and reliable in-house manufacturing of all elements and processes

Ultra-lightweight composite thermoplastic connector solution Qualified size #16 MIL-PRF-29504 pin-socket precision ceramic termini Ultra-tight tolerance shell and cavity for precise axial alignment Ultra-low insertion loss values for both singlemode and multimode

SERIES 23 **SuperNine**® MIL-DTL-38999 Series III Type Advanced mechanical features



he Series 23 SuperNine[®] advanced performance connector series rolls up many of the technology advances Glenair has pioneered in our environmental, hermetic, and filter connectors into a comprehensive high-performance connector series. SuperNine[®] is intermateable with all industry-standard D38999 solutions and accommodates Glenair's broad range of connector designator "H" backshells, protective covers, shrink boots and lightweight composite accessories. SuperNine® combines innovative mechanical design and materials selection (see next page) resulting in the industry's best performing aerospace-ready connector series.

IMPROVED DURABILITY AND MECHANICAL PERFORMANCE









Tight Tolerance Ultra-LowdB Loss Fiber Optics

1500 Mating Cycle **Coupling Nut and Contacts**

Heavy Duty Integrated Ground Spring Attachment

Available Sav-Con[®] Connector Saver Go-Between

IMPROVED EASE-OF-USE AND VERSATILITY



High-density contact

arrangements

Integrated Shield Termination Band Porch



Diverse Range of PC Tail Stand-Offs



Available Bulk Head Feed-Thrus



Ouick-Disconnect Lanvard-Release Assemblies



RoHS COMPLIANT FINISH OPTIONS



IMPROVED MATERIAL SELECTION AND PERFORMANCE





1000 Hour Nickel-Teflon Plating Option

High-Performance Space-Grade Epoxy Potting Compound

MIL-DTL-38999 TYPE SPECIAL CLASS DERIVATIVES





EMI/RFI Filters

RJ45 and USB Solutions

Mechanical Performance Feature	D38999 Sr. III	SuperNine®
Threaded Triple-Start Coupling Design	Yes	Yes
Nine Shell Sizes, Range 9 – 25	Yes	Yes
Scoop-Proof Shell Design	Yes	Yes
Full Mate Visual Indicator	Yes	Yes
Integrated Contact Retention System	Yes	Yes
Interfacial and Grommet Seals	Yes	Yes
Fully Shielded	Yes	Yes
Lightning Strike	Yes	Yes
Shell-to-Shell Bottoming	Yes	Yes
Threaded/Toothed Accessory Interface	Yes	Yes
Full Range of Assembly Tools	Yes	Yes

EXPANDED FUNCTIONALITY



Zero Extraction Force Designs



Metal Ground Plane Inserts

Hermetic with Crimp Contacts



10





High-performance EMI ground spring attachment



Space-Grade Certified Materials

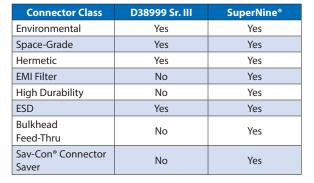




Fiber Optic



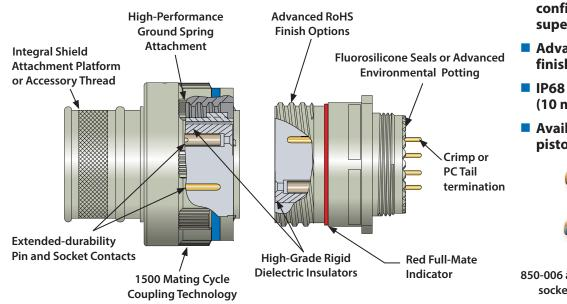
Hermetic





ENVIRONMENTAL CLASS **SuperNine**®

The environmental class of the Glenair Series 23 SuperNine® includes IP68 (mated condition) MIL-DTL-38999, Series III crimp plug and receptacles for cable and I/O applications, plus the interconnect industry's most advanced range of PCB termination receptacles, connector savers and bulkhead feed-thrus. High performance features include extended durability contacts, integrated banding capability, high-density insert arrangements, and more. Rugged ratcheted coupling technology delivers reliable vibration and shock performance. Insert arrangements are in accordance with MIL-STD-1560 and include special high-density layouts.



- Integrated band porch
- Extended-durability contacts, finish and coupling nut: 1500 cycles
- Standard plus highdensity contact arrangements
- Integrated EMI/RFI ground spring
- Extensive line of PC tail configurations with superior sealing
- Advanced RoHS compliant finish solutions
- IP68 in mated condition (10 meters, two hours)
- Available transition zone piston seal versions



850-006 and 850-007 Extended-duty socket and pin crimp contacts

MIL-DTL-38999 SERIES III TYPE High Performance **Environmental Class Connectors**

Improved durability, sealing, and ease-of-use

CRIMP CONTACT TERMINATION





Extended-Durability Plug with Band Porch and 1500 Mating Cycle Contacts

Extended-Durability Plug with Accessory Threads

EXTENDED RANGE OF PC TAIL RECEPTACLE STYLES





Flush Flange

Stepped Contacts

SPACE-GRADE SOLUTIONS





NASA and **Class G Screening** Zero-Extraction Force Satellite Deployment Interconnect

SPECIAL PURPOSE DERIVATIVES





Environmental **Bulkhead Feed-Thru**

13

High-Reliability **Connector Savers**





High-Density Plugs and Receptacles in All Mounting Styles

Piston Seal Submersible Series





Short Standoff



Threaded Standoff



Dual Flange






Blind-Mate Rack-and-Panel



Hold-Down Release Mechanism with SuperNine Interconnect Interface



MOVIE TITLE ANAGRAM PUZZLE











THE STALLS ARE RIGHT IN FRONT OF YOUR EYES.


NICOLAS CAGE NEAREST TO A URINAL

JAMES STEWART ALFRED HITCHCOCK'S

WINO REWARD

GRACE KELLY THELMA RITTER RAYMOND BUIDE TECHNICOLOR JOHN MICHAEL







SO BAD ALL SAID "LET IT BURN"



HEATHEN MUGGERS MAY THE WALLETS BE FAT AND SECULAR













DEMY AWARDS

vegan navy airstrip

(15)



www.glenair.com/qwikconnect





HIGH-SPEED CLASS SuperNine[®]

Mil-Aero Ethernet, Video, and High-Speed Data Solutions

Leverage the proven environmental, mechanical, and EMC performance of D38999 for all your high-speed data requirements

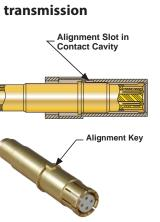


High-speed crimp 233-217 Plug featuring SuperNine® 1500 mating-cycle ratcheted coupling technology and El Ochito® 1G/10G Ethernet contacts



233-218 Jam-Nut Receptacle with hybrid signal and Quadrax contacts, PC tail termination and threaded standoffs for reliable connector-to-board attachment

About Keyed Contacts: Glenair SuperNine® highspeed connector size #8 contact cavities are equipped with internal alignment slots. Quadrax and El Ochito[®] contacts have a corresponding alignment key to properly orient the contact within the contact cavity.



High availability: full range of in-stock

technology—from contacts to cables to high-performance connector shells Available El Ochito[®]

contact technology: one full 1G/10G Ethernet

channel per standard

Supported applications: 10/100/1G/10G BASE-T

databus, IEEE 1394, Fibre **Channel and general RF or differential data**

Ethernet, analog/ digital video, 1553

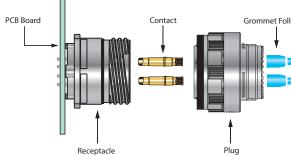
size #8 cavity

MIL-DTL-38999 SERIES III TYPE High speed connectors for Ethernet, Video and High-Speed Data Applications Featuring El Ochito[®] 10G Ethernet-ready contacts

SUPERNINE® HIGH-SPEED CONTACT ARRANGEMENTS AND SUPPORTED CONTACTS

		Size 8 C	Contact Quick F	Reference Guide		
Available Co (ordered sepa		Glenair P/N	Contact Size	Accommodates AWG Size	Wire Size	Application Notes
~		Pin: 809-114 Socket: 809-116	16	#16 - #20	RG174, RG316, RG179	
	Coax (per M39029/59 & /60)	Pin: 809-118 Socket: 809-120	12	#12 - #14	RG174, RG316, RG179	Analog Radio Frequency or Microwave Applications
		Pin: 852-007 Socket: 852-006	8	#22 - #28	M17/95-RG180	
	Differential Twinax	Pin: 853-014 Socket: 853-013	8	#22 - #28	M17/176-00002	1553 Databus/ Differential Signal
	El Ochito®	Pin: 858-003 Socket: 858-004	8	#22 - #28	963-003-26	1G/10G Base-T Ethernet
	Quadrax	Pin: 854-001 Socket: 854-002	8	#22 - #28	963-019/020/021	10/100Base-T Ethernet
	Triax/ Concentric Twinax	Pin: 853-003 Socket: 853-004	8	#22 - #28	M17/176-00002	1553 Databus

	ŀ	ligh Spee	d Contact	Arranger	nent			High	Speed Co	ombo Con	tact Arrar	igement	
Shell		Num	ber of Con	tacts		Shell Size -	Shell		Num	ber of Con	tacts		Shell Size -
Size	#22	#20	#16	#12	#8	Insert Arr.	Size	#22	#20	#16	#12	#8	Insert Arr.
09					1	09G05	17		26	2			17-02
11				2	1	11-01	17		29	1			17-22
17					2	17-22	17		37	2			17-60
17C					2	17C-75	19		23	20			19-17
19					4	19-04	19	14				4	19-18
21					4	21-75	25	9				8	25-07
23					5	23-05	25	36				6	25-17
23					6	23-06	25		10	13	4		25-20
25					8	25-08	25		20	12			25-26
							25	2	3	11	16	3	25-41
							25	22	3	11	2	3	25-46



16 © 2014 Glenair, Inc • 1211 Air Way, Glendale, CA 91201 • 818-247-6000 • www.glenair.com • U.S. CAGE code 06324

© 2014 Glenair, Inc • 1211 Air Way, Glendale, CA 91201 • 818-247-6000 • www.glenair.com • U.S. CAGE code 06324 17



Arrangements accept Size #8 Ouadrax, differential and El Ochito® contacts with alignment keys plus conventional (nonkeyed) coax, triax and concentric twinax





HERMETIC CLASS **SuperNine**[®] **Glass-Sealed** Connectors

Resolve gas, moisture and particle ingress problems with SuperNine® advancedperformance glass-sealed hermetic connectors

MIL-DTL-38999 OPL AND COMMERCIAL PIN AND SOCKET HERMETICS







Low-profile **3 Point Bayonet Coupling**



Triple Start, Self-Locking

VITREOUS GLASS TECHNOLOGY ADVANTAGES

Superior pressure

Higher resistance to extreme operating temperatures to 260°+ C

Superior mechanical

No material breakdown or aging over time

Helium leak rate <1X10⁻⁷

cc/sec to 1X10⁻¹⁰

strength

resistance to 32,000+ PSI

Scoop-proof Breech Lock

MIL-DTL-38999 AND OTHER **Glass-Sealed Hermetic Connectors**

Superior pressure and temperature resistance

GEOPHYSICAL AND OFFSHORE CONFIGURATIONS





GeoMarine® Double **Start Hermetic** Connector

HIGH-SPEED/SHIELDED DESIGNS





Hermetic

Power Connector

Triax Hermetic

Hybrid Coax/Signal Hermetic

RECTANGULAR PACKAGES



MIL-DTL-24308 **QPL** Hermetic

Series 79 Micro-Crimp Hermetic

CIRCULAR GLASS-SEALED HERMETIC CONNECTORS AVAILABLE WITH ACCELERATED LEAD TIMES



MIL-DTL-26482

19

MIL-DTL-83723

© 2014 Glenair, Inc • 1211 Air Way, Glendale, CA 91201 • 818-247-6000 • www.glenair.com • U.S. CAGE code 06324

© 2014 Glenair, Inc • 1211 Air Way, Glendale, CA 91201 • 818-247-6000 • www.glenair.com • U.S. CAGE code 06324







Single-Way Tool Joint HTHP Hermetic Connector

Hermetic Probe Connector



Hermetic Bulkhead Penetrator



Ouadrax Hermetic



MT Ribbon Fiber Optic Hermetic



Hybrid Coax/Signal Hermetic



MIL-DTL-83513 Type **Micro-D Hermetics**



Sealed Panel-Mount Micro-D Hermetic



MIL-DTL-38999 (QPL)



MIL-DTL-5015



Series 80 Mighty Mouse



RUGGED RJ45/USB CLASS

SuperNine[®] **IP68 Sealed Solutions**

SuperNine® MIL-DTL-38999 type RJ45 and USB connectors with IP68 sealing (mated condition), robust insert-to-shell grounding, and a complete range of wire, cable, and circuit board terminations







MIL-DTL-38999 Series III type with sealed RJ45

MIL-DTL-38999 Series III type High-capacity, high-speed **USB data stick** with USB jack and jumper

Superior sealing—IP67 unmated—for complete system protection against water, sand and dust

- Highly durable RJ45 design, including enhanced operating temperature, increased life-cycle, and rugged vibration and shock performance
- Shielded/arounded coupler designs in both receptacle and plug connectors
- Crimp, solder-cup, PC tail, and Quadrax contact/wire termination options
- RJ45 plug and/or jack interface options available in Cat 5e or Cat 6a
- Intermateable with other MIL-DTL-38999 type RJ45 field-duty connectors

MIL-DTL-38999 SERIES III TYPE **Ruggedized RJ45 and USB Connectors**

The field RJ45 and USB solution with superior sealing, grounding, and wire termination

SUPERNINE® RJ45 AND USB PRODUCT SELECTION GUIDE



233-300



233-301 MIL-DTL-38999 Series III Type Connectors with RJ45 Jack or Plug to Rear Crimp Contact Termination



233-302 MIL-DTL-38999 Series III Type Connectors with RJ45 Jack to PC Tail Termination



233-303 MIL-DTL-38999 Series III Type Connectors with RJ45 Jack to Rear Solder Cup Termination



233-304 MIL-DTL-38999 Series III Type Connectors with Pin or Socket Contacts to RJ45 Jack or Plug Interface



233-305 MIL-DTL-38999 Series III Type Connectors with Pin or Socket Quadrax to RJ45 Jack or Plug



233-330



MIL-DTL-38999 Series III Type Connector/Adapter with RJ45 Jack/Jack or Plug/Jack Couplers

MIL-DTL-38999 Series III Type Feedthrough Receptacle with RJ45 Jack to Jack Coupler



EMI/EMP FILTER CLASS SuperNine Filter Connectors

The SuperNine® EMI/EMP filter class includes a full range of plug-and-play solutions for use in EMC/EMP management of electronic systems and interconnect cabling. All connectors are designed in accordance with applicable connector specifications, and are designed to mate with plugs with the same insert configuration and opposite contact gender. Planar filter arrays and TVS diodes may be integrated into both standard catalog as well as build-to-order configurations. Glenair's state-of-the-art diode burn-in process tests leaded and surface mount diodes with leakage current monitored throughout the entire test procedure ensuring field reliability.

	Table I: Capacitor Art Capacitance Ra	
Class	Pi - Circuit (pF)	C - Circuit (pF)
Х	160,000 - 240,000	80,000 - 120,000
Y	80,000 - 120,000	40,000 - 60,000
Z	60,000 - 90,000	30,000 - 45,000
Α	38,000 - 56,000	19,000 - 28,000
В	32,000 - 45,000	16,000 - 22,500
С	18,000 - 33,000	9,000 - 16,500
D	8,000 - 12,000	4,000 - 6,000
E	3,300 - 5,000	1,650 - 2,500
F	800 - 1,300	400 - 650
G	400 - 600	200 - 300
J	70-120	35-60



MIL-DTL-38999 Series III Type EMI/EMP solutions: from commercialoff-theshelf crimp receptacles to unique formfactor EMP diode-

- Planar, multilayer ceramic capacitive filters, with and without transient voltage suppression diodes
- C and Pi electrical configurations
- PC tail, crimp or solder cup termination
- 35 240,000 pF capacitance
- Fast and reliable diode burn-in and test services
- Turnkey in-house manufacturing of all filter connector elements and processes

MIL-DTL-38999 SERIES III TYPE **EMI/EMP Filter connectors**

Fast, reliable in-house manufacturing plus diode burn-in and testing

MIL-DTL-38999 SERIES III TYPE STANDARD PACKAGING





Crimp Contact **Filter Receptacles**

Printed Circuit Board Filter Receptacles

MIL-DTL-38999 SERIES III TYPE UNIQUE AND SPECIAL PURPOSE EMI/EMP FILTER CONNECTORS





Extended-Shell PC-Tail Cylindrical with **Threaded Standoff**

Special-Purpose **Filter Connector Cable** Adapter

MIL-DTL-38999 SERIES III TYPE EMP TRANSIENT VOLTAGE SUPPRESSION DIODE-EQUIPPED





EMP Diode-Equipped Connector with Oversized Shell

MIL-DTL-38999 Series III Type **EMP** connector

THE INDUSTRY'S MOST COMPREHENSIVE AND COMPLIANT FILTER SERVICE

Requirement Compliance:	
MIL-STD-449D: RF Spectrum	389
MIL-STD-461E: EMI Susceptibility	Series I
MIL-STD-1310G: Shipboard EMC	264
MIL-STD-1512: Electroexplosive Subsystems	288
MIL-STD-1541A: EMC for Space Systems	243
MIL-STD-1795A: Aerospace Lightning Protection	ARIN
MIL-STD-1857: Grounding, Bonding and Shielding	
MIL-STD-1542B: EMC and Grounding for Space Systems	
EN 61000-4-2, 3, 4, 5, 6, 8: EM, RF and Power	C Single
RTCA/DO-160 Sec 22: Pin/Cable Level and Waveform	Pi Dual c element

© 2014 Glenair, Inc • 1211 Air Way, Glendale, CA 91201 • 818-247-6000 • www.glenair.com • U.S. CAGE code 06324 22

© 2014 Glenair, Inc • 1211 Air Way, Glendale, CA 91201 • 818-247-6000 • www.glenair.com • U.S. CAGE code 06324 23





Square Flange and Jam-Nut **Filter Receptacles**



Crimp Contact Filtered Plugs



MIL-STD-1760 Insert Arrangements



In-Line TVS Adapter



Reduced-Package-Size **EMI/EMP** Cylindrical

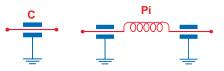


MIL-DTL-38999 Series III Type **EMP Plug with Rectangular Housing**

Conn	ector Series:
3999	83513
I, II, III, IV	5015
5482	Sr. 80 Mighty Mouse
3723	Sr. 79 Micro-Crimp
3840	Sr. ITS Reverse-Bayonet
4308	Sr. 28 HiPer-D
VC 600	Sr. 970 PowerTrip

Filter Types gle capacitor with low self inductance al capacitors with a single inductive element positioned between

Lin	e Types:
CAN BUS	TTL
ARINC 429	Analog Sensors
RS 232	Thermocouple Wires
RS 422	USB
RS 485	Ethernet





FIBER OPTIC CLASS **SuperNine**[®]

MIL-DTL-38999 Type Fiber optic connection system connection

The high performance fiber optic interconnect system successfully deployed in hundreds of

commercial and military aerospace and other applicationsfrom F-16 upgrade systems to the revolutionary F-35 Joint Strike Fighter



Terminated and tested point-to-point and multibranch D38999 type fiber optic cable assemblies

MIL-DTL-38999 Series III type plug and square flange wall-mount receptacle

- MIL-DTL-38999 type tight tolerance fiber optic connectors
- Composite, aluminum and stainless steel shells available
- Qualified size #16 MIL-PRF-29504 precision ceramic termini
- Singlemode and multimode fiber, from 9/125 to 1000 microns
- Ultra-low insertion loss values, <.50dB typical
- From 2 to 37 Termini
- Plug and In-Line, Jam **Nut and Square Flange Receptacles**
- Patented MIL-DTL-38999 fiber optic test probes and adapters

MIL-DTL-38999 FIBER OPTIC TYPE **Advanced Fiber Optic Connection System**

Tight-tolerance manufacturing and superior optical performance



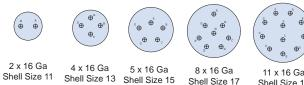
MIL-DTL-38999 type fiber optic connection system termination, inspection, test, and cleaning tools are available now from Glenair. We also offer comprehensive F/O training services for assembly and maintenance technicians.



A complete range of metal and composite backshells and protective covers is available

MI	L-PRF-29504/04 and /05
Fiber Op Test Type	tic Termini Performance Data Performance Requirement
,,	-55°C to +165°C (dependent on epoxy and
perating Temperature	cable)
emperature Cycling	-65°C to +175°C
Thermal Shock	-55°C to +150°C, 5 cycles
emperature Life	+150°C for 1,000 hours
andom Vibration	20-2,000 Hz, 42.2 g's
Shock (Half-sine Pulse)	300 g Peak Load
Mechanical Shock	MIL-S-901, Grade A, Type B, Class I
Mating Durability	500 cycles (cleaning after 100 matings)
Salt Spray	48 hours (Terminus only)
Cable Retention Force	22.0 lbs (dependent on cable construction)

INSERT ARRANGEMENTS



Shell Size 19

Per MIL-STD-1560. Mating face of pin insert shown.





Glenair optical fiber test probes and connector adapters provide accurate and repeatable testing of MIL-DTL-38999 F/O assemblies

Glenair M29504/4 and /5 QPL termini are in stock and ready for immediate, same-day shipment



Available Glenair Fiber Optic termination, inspection, and testing training programs for MIL-DTL-38999 and 29504/4 and /5 technologies





16 x 16 Ga

Shell Size 21



21 x 16 Ga Shell Size 23



29 x 16 Ga Shell Size 25



37 x 16 Ga Shell Size 25



CONNECTOR SAVER CLASS SuperNine[®] **Savers and Feed-Thrus**

The smart solution for preventing contact damage and extending the service life of cable assemblies and mounted receptacles

Sav-Con[®] connector savers protect connectors that are mated and unmated frequently during manufacturing, test, check-out phases, and environmental test programs. They prevent costly repair or replacement by absorbing connect and disconnect abuse. Glenair Sav-Con® connector savers are available for both standard and highdensity SuperNine® insert arrangements. Popular Sav-Con[®] part numbers, especially for N (normal) polarization are in-stock and ready for immediate, same-day shipment. Glenair also manufactures and supplies Sav-Con® connector savers and bulkhead feed-thrus for a complete range of MS circular and rectangular connectors.



Series changers and gender changers available in both Sav-Con[®] and bulkhead feedthru configurations

- Full support for every SuperNine® insert arrangement and polarization
- Traditional plugreceptacle savers, as well as in-line versions and gender changers
- Available EMI/EMP filter savers and adapters
- Bulkhead feed-thrus for environmental, filter and hermetic applications
- Pin/pin, pin/socket, and socket/socket versions
- Optional locking mechanism (recommended for bayonet-style connectors)

MIL-DTL-38999 SERIES III TYPE AND OTHER Sav-Con[®] Connector Savers and **Bulkhead Feed-Thrus**

FULL RANGE OF MIL-DTL-38999 SERIES III CONFIGURATIONS





MIL-DTL-38999 Series III Type Plug/Receptacle Go-Between

MIL-DTL-38999 Series III Type Panel Mount Plug Saver

MIL-DTL-38999 SERIES III TYPE BULKHEAD FEED-THRUS





MIL-DTL-38999 Series III type Jam Nut and Square-Flange Bulkhead Feed-Thrus

SAV-CON® SOLUTIONS FOR OTHER CONNECTOR SERIES





MIL-DTL-5015 Type

Series 80 Mighty Mouse

Each Glenair Sav-Con* Connector Saver meets the military specification performance requirements of its mating connector. Glenair manufactures and supplies a Sav-Con* connector saver for every military standard connector currently in use including:

- MIL-DTL-26482 Series I and II MIL-DTL-28840 MIL-DTL-38999 Series I, II and III MIL-DTL-83723
- Series 801 and 805 **Mighty Mouse**

LN 29729 (SJT)

MIL-DTL-5015

Comprehensive materials, plating, and polarization options available

© 2014 Glenair, Inc • 1211 Air Way, Glendale, CA 91201 • 818-247-6000 • www.glenair.com • U.S. CAGE code 06324 27







MIL-DTL-38999 Series III Type In-Line Go-Between



MIL-DTL-38999 Series III Type Filtered Adapter







MIL-DTL-38999 Series II



Special Shielded Contact Bulkhead Feed-Thrus



5015 Power







Circular and rectangular configurations are also available, including standard connector go-betweens, gender changers, and series changers

Out<mark>look</mark>

Rate Readiness

Manufacturing Readiness Level ("MRL") measurements are used by US government agencies and some major companies to assess the maturity of a company's manufacturing readiness and to identify possible risks and shortcomings associated with both products and processes. As immature manufacturing processes may lead to quality problems, delays and other potential problems, MRL's attempt to determine proactively whether products entering key design and production phases will ultimately be reliable and available according to the known requirements of a program.

In many ways, the goals of a manufacturing (or rate) readiness review should be adequately answered by an operation's track-record of quality and on-time delivery. A certified quality system, which is put in place to ensure both product and process quality, should also tell the story loud and clear without the need for discrete program-level audits. Glenair is certified to ISO 9001:2008 and AS9100:2009 Rev C, and both of these industry standard systems are specifically geared to ferret out problems before they lead to quality problems, cost over-runs or delays. I say should, because despite the industry's best efforts to standardize on recognized systems such as AS9100 as a window into a company's inner workings, many of our customers continue to expend significant resources conducting independent MRL's and other types of audits to address the specific metrics of their individual business and programs.

Now don't get me wrong, we are always willing to dance to our customer's tune. And it is a great source of satisfaction and pride for us at Glenair that our systems and processes are so well managed that we invariably pass these reviews with flying colors. But yes, they are woefully time-consuming. And I frequently bump into key members of our team caught up in the paperwork of an audit who would rather be designing, building and shipping parts.

So this message is for the Glenair team. We have built ourselves a mighty machine. We have all the materials, resources, equipment, space, people and processes to do all the work our customers demand—from one piece to 100,000; from same day delivery to not even one day early; and from commercial-off-the-shelf to custom one-of-a-kind. More to the point, we have all the operational processes in place to do the work consistently and reliably with no attitudinal constraints when it comes to expending more resources when and where they are needed.

So be of good cheer. Think of a rate readiness review as our chance to show our stuff. And who knows, we might even discover a thing or two we could do better along the way. And that is always an outcome we welcome and embrace.

Chris Tormey

QwikConnect

GLENAIR • Volume 18 • Number 4

Publisher Christopher J. Toomey

Executive Editor Marcus Kaufman

Managing Editor Carl Foote

Editor/Art Director Mike Borgsdorf

Graphic Designer George Ramirez

Technical Consultant Jim Donaldson

Issue Contributors

Deniz Armani Steve Boehm Greg Cameron Michael Connal Mike Ghara Bryan Harrington Joseph Hsiung Mike McGuire Greg Noll Michael Pohorecki

Distribution

Terry White

QwikConnect is published quarterly by Glenair, Inc. and printed in the U.S.A. All rights reserved. © Copyright 2014 Glenair, Inc. A complete archive of past issues of QwikConnect is available on the Internet at www.glenair.com/ qwikconnect

GLENAIR, INC. 1211 AIR WAY GLENDALE, CA 91201-2497 TEL: 818-247-6000 FAX: 818-500-9912 E-MAIL: sales@glenair.com www.glenair.com

