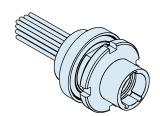


SERIES 89 Circular Connectors



Rear Panel Mount, Breakaway Receptacle with Insulated Wire - How to Order





Glenair Rear Panel Mount Breakaway Receptacle
Connectors feature gold alloy TwistPin contacts, offering
premium performance and reliability for demanding
applications. Available with or without backshell. Backshell
option available with shrink boot or overmolding.

Choose Aluminum or Stainless Steel Shells in 6 layouts from 4 to 55 contacts. These connectors are intermateable with nanominiature plug connectors 892-007.

How To Order											
Sample Part Number			-002	-02	1-7	N	A2	-0	A	7	-12
Series	892 = Nano Circular with Insulated Wire										
Shell Style	002 = Rear Panel Mount Breakaway Receptacle										
Accessory	01 = No Backshell 02 = With Backshell 03 = Overmolded 04 = Shrink Boot										
Shell Size/Contact Arrangement	1-4 - Shell Size 1 with 4 contacts 3-37 - Shell Size 3 with 37 contacts 1-7 - Shell Size 1 with 7 contacts 4-44 - Shell Size 4 with 44 contacts 2-19 - Shell Size 2 wih 19 contacts 4-55 - Shell Size 4 with 55 contacts See Receptacle Mating Face View and Contact Layout Table										
Polarization	N = Normal A = Alternate										
Shell Material/Finish	A2 = Aluminum/Electroless Nickel S1 = Stainless Steel/Zinc Cobalt (Black) A5 = Aluminum/Gold Over Nickel S2 = Stainless Steel/Passivated										
Wire Gauge	0 = 30 AWG 2 - 32 AWG										
Wire Type	A = Ultra Lightweight XLETFE Insulation, Silver Coated Ultra High Strength Copper. (Not available in #32 AWG) B = Extruded PTFE Insulation, Silver Coated Copper NEMA HP3-ETX (MIL-W-16878/6) C = Cross Linked Modified ETFE Insulation, Silver Coated High Strength Copper. MIL-W-22759/33 (Not available in #32 AWG)										
Wire Color	1 = White 2 = Yellow 7 = 10 Color repeating (Wire type A is striped, types B and C are solid colors)										
Wire Length (Inches)	12 = 12.00 + 1.00 Inches; as required in one inch increments.										

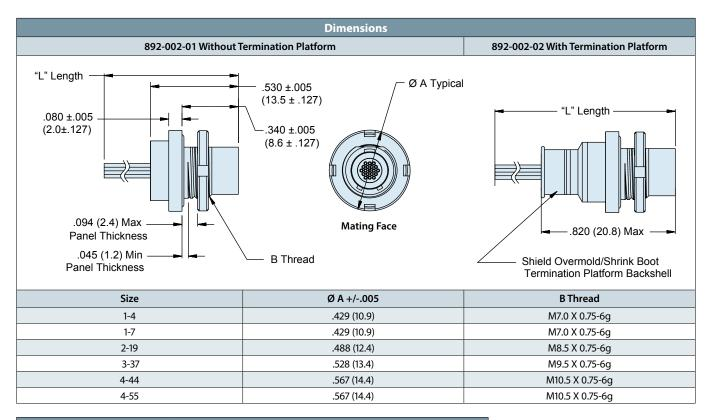
Receptacle Mating Face View and Contact Layout						
Size 1-4 4 Contacts	Size 1-7 7 Contacts	Size 2-19 19 Contacts	Size 3-37 37 Contacts	Size 4-44 44 Contacts	Size 4-55 55 Contacts	
2 0 1	5 - 0 3 3 7 6	3 1 7 6 6 6 4 12 6 6 6 6 6 6 6 6 6 6 6 6 6 6 6 6 6 6 6	9	11	3 1 4 10 24 10 25 93 20 00 00 00 32 46 00 00 00 47 52 55 53	



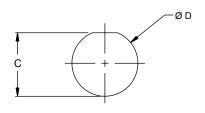
SERIES 89 Circular Connectors



nano Rear Panel Mount, Breakaway Receptacle with Insulated Wire - Dimensions



Rear Panel Mount Panel Cut-Out						
Size	C +.002 /001	ØD +.002 /001				
1-4	.260 (6.6)	.280 (7.1)				
1-7	.260 (6.6)	.280 (7.1)				
2-19	.318 (8.1)	.340 (8.6)				
3-37	.361 (9.2)	.378 (9.6)				
4-44	.401 (10.2)	.420 (10.7)				
4-55	.401 (10.2)	.420 (10.7)				



NOTES:

- 1. Material/finish
 - Shell/spanner nut/backshell see part number breakdown
 - Insulator LCP/na
 - · Socket contacts gold alloy
 - · O-rings fluorosilicone/na
 - Internal latching spring stainless steel/ gold plate

Keyway Positions						
Size	Polarization	A°	В°			
1-4	N	150	210			
1-4	Α	75	210			
1-7	N	95	230			
1-7	Α	140	275			
2.10	N	150	210			
2-19	Α	75	210			
2 27	N	150	210			
3-37	Α	75	210			
4.44	N	150	210			
4-44	Α	75	210			
4.55	N	95	230			
4-55	Α	140	275			

