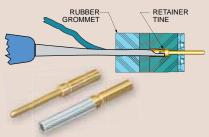


# Series 79 Micro-Crimp Connector Technology Showcase

# **Technology Showcase**



# Rear-Release Crimp Contacts

Series 79 Size #23 contacts conform to the AS39029 requirements, but are not covered by a slash sheet. Size #16 and size #12 contacts are standard "QPL" contacts used in MIL-DTL-38999 connectors.



### Integrated EMI Shroud

Right angle printed circuit board connectors have an EMI shroud to prevent electromagnetic interference.



Gold-plated M39029 size #12 and #16 contacts for high current capacity.

# Snap-In COAX & Power Pins

Size #12 contacts accept #12-14 AWG wire. Size 12 and 16 cavities also accept coaxial contacts purchased separately. These crimp contacts are plated with 50 microinches gold over nickel underplating.

# **Integrated Ground Spring**

Series 79 plugs are available with auxiliary EMI springs for superior EMC performance.



# **Shielded Panel Mount Connectors**

Avoid EMI problems "inside-the-box" with optional EMI adapters. These adapters attach to standard panel mount crimp-type versions.



Panel mount connector with optional EMI adapter.



# **#16 Fiber Optic Contacts**

Size #16 fiber optic termini are compatible with all Series 79 Micro-Crimp connectors with size #16 cavities. These snap-in, rear-release termini feature precision ceramic ferrules and sleeves for accurate fiber alignment. Typical insertion loss 0.5 dB. Fits 50/125 and 62.5/125 multi mode and 9/125 single mode fiber. Stainless steel bodies and springs.



Low profile EMI adapters for cable braid termination with Glenair's BAND-IT® straps.

# **EMI Backshell Adapters**

These two-piece adapters fit into a groove on Micro-Crimp cable connectors. Attach to connector with screws (provided). Elliptical banding platform provides ample room for large wire bundles.



# **Jackpost Hardware Options**

A complete range of jacking hardware is available including captivated, low-profile and extended versions.



#### **Over Thirty Layouts**

Twelve different shell sizes are offered with from 5 to 102 contacts. #23, #16 and #12 AWG cavities accept signal, power, shielded and fiber optic contacts. Hybrid layouts support a wide range of common requirements.

Dimensions in Inches (millimeters) are subject to change without notice.

© 2011 Glenair, Inc. U.S. CAGE Code 06324 Printed in U.S.A.

# **Series 79 Micro-Crimp Connector Technology Showcase**



# Micro-Crimp™) Technology Showcase



Series 79 with size #12 power pins for up to 23 amp current capacity.

# Micro-Crimp Combo Layouts

Thirty-one contact arrangements are available with size #23 contacts for signal and data, size #16 contacts for up to 13 amps power, or size #12 contacts for up to 23 amp capacity. All 31 arrangements are available with crimp pins or with printed circuit tails.



790-028PH-66 with stainless steel guide pins for blind mate applications.

# **Guide Pins for Blind Mating**

Series 79 panel connectors can be configured with guiding hardware for module-to-chassis applications.



### **Shield Termination System**

Glenair Band-Master Advanced Termination System delivers turnkey shield termination tools, bands and calibration services.

## **Pneumatic Contacts**

Snap these "gas" pitot tube contacts snap into any size #12 contact cavity and are designed for air speed sensor applications. Attach standard tubing to the contact. These stainless steel contacts are removable.



Size #12 pneumatic contacts withstand up to 100 PSI air pressure for pitot tube applications.

# Float Mount Connectors


790-050P connectors are equipped with rear-panel float mounting assemblies to provide additional mounting lee-way in rack and panel applications.



Float Mount connectors feature machined aluminum shells and wire grommets for environmental protection.

# **Conductive Panel Gaskets**

Panel mount connectors are supplied with conductive fluorosilicone gaskets for sealing to bulkheads. These gaskets provide an easy way to assure a watertight installation.






Right angle PCB connectors for thruhole termination

# Right Angle PCB Header

Available in panel mount (shown) or free-standing versions, these connectors feature an EMI shroud and threaded board mounting holes.



# **Protective Covers**

Machined aluminum covers prevent ingress of water and contamination. Plug covers provide metal-tometal bottoming for EMI protection. Receptacle covers feature conductive fluorosilicone gaskets. For attachment, Choose small diameter eye fittings for panel attachment. Larger rings fit over cable jackets. Split rings can be installed on fully assembled cables.

Watertight EMI gaskets are supplied with all panel mount Micro-Crimp connectors.

Dimensions in Inches (millimeters) are subject to change without notice.

U.S. CAGE Code 06324 © 2011 Glenair, Inc. Printed in U.S.A.