
SERIES 28 **HiPer-D® Combo Connectors**



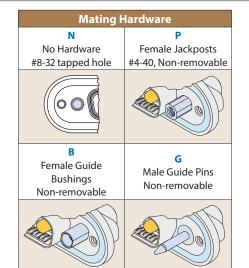
280-049S panel mount socket combo connectors with O-ring mounting flange, crimp termination



Combo HiPer-D[®] socket connectors feature size #20 signal contacts and size #8 power or coax contacts. Size #8 contacts are ordered separately. The HiPer-D° features a rugged machined aluminum shell, wire grommet and panel O-ring for watertight sealing. Size #20 contacts are packaged with connector. Terminate contacts with crimp tools purchased separately. Glass-reinforced thermoset epoxy insulators, copper alloy retention clips. Suitable for aircraft and space vehicles. 1000 VAC, 7.5 Amps (#20), up to 40 Amps with size #8 power contacts.

How To Order									
Sample Part Number		280-049S	3-13W3	МТ	N				
Basic Part Number	280-0495								
Shell Size- Contact Arrangement	See Contact Arrangements Table		-						
Shell Finish	ME = Electroless Nickel MT = Nickel-PTFE JF = Cadmium with Yellow Chromate Z2 = Gold Z1 = Passivated Stainless Steel								
Mating Hardware	N = No Hardware P = #4-40 Female Jackposts G = Male Guide Pins B = Female Guide Bushings								

Contact Arrangements							
Shell Size-	Contact Size and Qty						
Contact Arr.	#20	#8					
1-2W2		2					
1-5W1	4	1					
2-3W3		3					
2-7W2	5	2					
2-11W1	10	1					
3-5W5		5					
3-9W4	5	4					
3-13W3	10	3					
3-17W2	15	2					
3-21W1	20	1					
4-8W8		8					
4-13W6	7	6					
4-17W5	12	5					
4-21WA4	17	4					
4-25W3	22	3					
4-27W2	25	2					
5-24W7	17	7					
5-36W4	32	4					
5-43W2	41	2					
5-47W1	46	1					



Specifications					
Current Rating	#20 7.5 AMPS, #8 40 AMPS				
Test Voltage	1000 VAC RMS				
Insulation Resistance	5000 megohms minimum				
Operating Temperature	-65° C. to +200° C.				
Ingress Protection	IP 67				
Shock	300 g.				
Vibration, Random	43.92 g.				

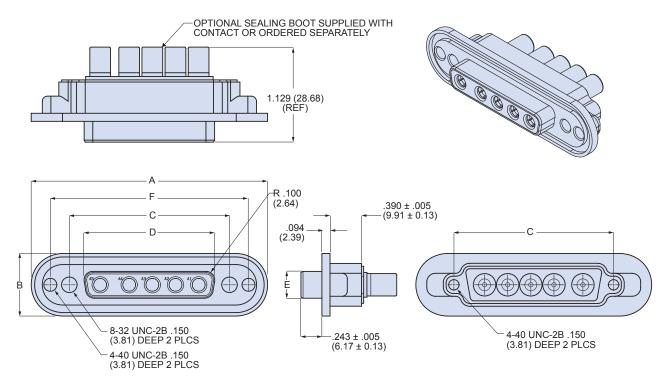
Materials and Finishes						
Shell	Aluminum alloy					
Contacts	Copper alloy, 50 microinches gold					
Insulators	Thermoset epoxy					
Retention Clips	Copper alloy					
Grommet, O-ring	Fluorosilicone rubber					
Hardware	300 series stainless steel					

SERIES 28 HiPer-D[®] Combo Connectors



280-049S panel mount socket combo connectors with O-ring mounting flange, crimp termination

280-049S DIMENSIONS



Dimensions												
Shell Size	A B		3	C Basic		D		E		F Basic		
	in ± .015	mm ± 0.38	in ± .015	mm ± 0.38	in.	mm	in ± .005	mm ± 0.13	in ± .005	mm ± 0.13	in	mm
1	1.865	47.37	.725	18.42	.984	24.99	.643	16.33	.311	7.90	1.424	36.17
2	2.200	55.88	.725	18.42	1.312	33.32	.971	24.66	.311	7.90	1.752	44.50
3	2.736	69.49	.725	18.42	1.852	47.04	1.511	38.38	.311	7.90	2.292	58.22
4	3.385	85.98	.725	18.42	2.500	63.50	2.159	54.84	.311	7.90	2.940	74.68
5	3.289	83.54	.837	21.26	2.406	61.11	2.064	52.43	.423	10.74	2.846	72.29

NOTES

- 1. See *About Series 28 HiPer-D*[•] *Shell Plating Options* for additional shell material and finish options. Glenair offers the industry's widest selection of plating options with no minimum order quantities or setup charges.
- 2. For panel cutouts, refer to Panel Cutouts and Printed Circuit Board Footprints.
- 3. Connectors are supplied with size #20 crimp contacts per M39029. Contacts are not installed. Refer to *HiPer-D*^{*} *Contacts and Tools* section for contact part numbers, specifications, crimp tool information, and insertion/extraction tools.
- 4. <u>Size 8 contacts are ordered separately</u>. Refer to *HiPer-D*[°] Contacts and Tools section for contact ordering information, specifications, crimp tool information, and insertion/extraction tools.
- 5. Combo HiPer-D[°] connectors meet the applicable requirements of MIL-DTL-24308 and are intermateable with standard nonenvironmental D Subminiature connectors with corresponding contact arrangements and type. *Size 8 contacts from other manufacturers cannot be installed in HiPer-D*[°] *connectors.*
- 6. Additional electrical, mechanical and environmental specifications are listed in *HiPer-D[®] Product Specification*.