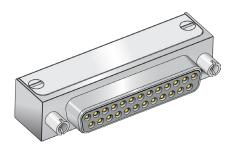
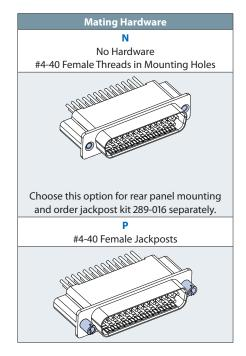
## 280-029S right angle PC tail socket connectors with low profile mounting flange



Low profile right angle PC tail HiPer-D® socket connectors feature rugged machined aluminum shell and aluminum alloy cover for improved EMI protection. Contacts are non-removable size, #20 or #22. Intermateable with standard M24308-type D-Subminiature connectors, the HiPer-D® features epoxy potting for environmental sealing. Threaded holes on the rear of the connector allow attachment to circuit board. Glass-reinforced thermoset epoxy insulators. 1000 VAC, 5 Amps (#22) or 7.5 Amps (#20).

How To Order						
Sample Part Number		280-0295	3S25	JF	P	A
Basic Part Number	280-0295	_				
Shell Size- Contact Arrangement	See Shell Size - Contact Arrangements Table					
ME = Electroless Nickel MT = Nickel-PTFE  JF = Cadmium with Yellow Chromate Z2 = Gold Z1 = Passivated Stainless Steel						
Mating Hardware	N = No Hardware (supplied with #4-40 tapped holes) P = #4-40 Female Jackposts				-	
PC Tail Length	A = .125 (3.18) Tail Length B = .250 (6.35) Tail Length					-

Shell Size - Contact Arrangements				
Shell Size-	Contact Size and Qty			
Contact Arr.	#20	#22		
Standard Density				
1S9	9			
2S15	15			
3S25	25			
4S37	37			
5S50	50			
High Density				
1H15		15		
2H26		26		
3H44		44		
4H62		62		
5H78		78		
6H104		104		



Materials and Finishes			
Shell	Aluminum alloy		
Contacts	Copper alloy, 50 microinches gold plated		
Insulator	Thermoset epoxy		
Potting Compound	Ероху		
Hardware	300 series stainless steel		

Specifications			
Current Rating	#22 5 AMPS, #20 7.5 AMPS		
Test Voltage	1000 VAC RMS		
Insulation Resistance	5000 megohms minimum		
Operating Temperature	-65° C. to +200° C.		
Ingress Protection	IP 67		
Shock	300 g.		
Vibration, Random	43.92 g.		

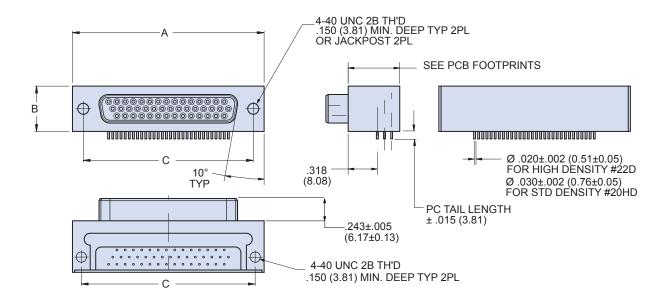
B-36

## HiPer-D® Standard and High-Density Connectors



280-029S right angle PC tail socket connectors with low profile mounting flange

## 280-029S DIMENSIONS



	Α		В		C Basic		
Shell Size	<b>in</b> ± .015	<b>mm</b> ± 0.38	<b>in</b> ± .015	<b>mm</b> ± 0.38	in.	mm	
1	1.213	30.81	.494	12.55	.984	24.99	
2	1.541	39.14	.494	12.55	1.312	33.32	
3	2.088	53.04	.494	12.55	1.852	47.04	
4	2.729	69.32	.494	12.55	2.500	63.50	
5	2.635	66.93	.605	15.37	2.406	61.11	
6	2.729	69.32	.668	16.97	2.500	63.50	

## **NOTES**

- 1. Contacts are factory-installed, non-removable and are potted with epoxy.
- 2. HiPer-D® connectors are available with a wide variety of materials and finishes. See **About Series 28 HiPer-D® Shell Plating Options** for additional choices . Glenair offers the industry's widest selection of plating and material choices with no setup charge, no minimum order quantity and no schedule impact.
- 3. For panel cutout dimensions, refer to Panel Cutouts and Printed Circuit Board Footprints.
- 4. For printed circuit board mounting dimensions, refer to Panel Cutouts and Printed Circuit Board Footprints.
- 5. HiPer-D® connectors meet the requirements of MIL-DTL-24308 and are intermateable with standard M24308-type D-Subminiature connectors with corresponding contact arrangements and type.
- Additional electrical, mechanical and environmental specifications are listed in HiPer-D® Product Specification.