
## NEXT-GENERATION **ULTRAMINIATURES**

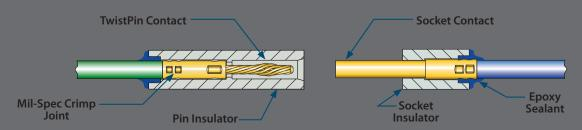
Latching MicroStrips™: TwistPin performance and durability in a lightweight, space-saving single-row package



Series 171 MicroStrips™ are made for high-reliability wire-to-board and wire-to-wire applications. These high-density strip connectors are typically used in ruggedized 3 Amp signal applications, where higher-performance contacts, precision machined shells and space-grade dielectrics offer significant advantages compared to commercial-grade headers and jumpers. Glenair's rugged, high force TwistPin contact accepts up to #24 gage wire, the current rating is 3 Amps, the voltage rating is 600 Vac, and the temperature rating is -55C to +150C. The Series 171 Latching MicroStrip connector meets all applicable requirements of MIL-DTL-83513. Choose solder cup, pre-wired, or printed circuit board versions. A stainless steel latch provides secure coupling.

- High-reliability TwistPin contact system
- #24-30 AWG wire size
- .050" pitch contact spacing
- Solder cup, pre-wired or PCB header terminations
- 3 Amps, +150C, 600 Vac

### **LATCHING MICROSTRIP™ CROSS-SECTIONAL VIEW**



### SERIES 171


# **Latching MicroStrips™**



## Superior TwistPin contact performance

### **ABOUT SPRING LATCHES, GUIDE PINS AND MOUNTING HOLES**

Optional stainless steel latch clips provide secure mating when subjected to shock and vibration. A single center latch is suitable for most applications. Dual end latches are also available. The spring latch is always installed on the socket strip. The latch receiver is installed on the pin strip. To unmate the connectors, simply press the release tab while pulling the connectors apart. MicroStrips™ are available with stainless steel guide pins. A single guide pin provides circuit polarization. A quide pin on each end helps to align connectors when mating and prevents damage to contacts. For most applications the preferred configuration is a single center latch with no guide pins. Mounting holes are now available. Attach strips to circuit boards with size 0-80 screws (customer-supplied).




### **ABOUT BOARD MOUNT STRIPS**

Space customers typically use MicroStrips™ for high reliability board-to-wire I/O applications. The pin strip is usually configured with right angle thru-hole PC tails. The strip is bonded to the PC board with epoxy, or attached to the board with screws installed in optional mounting holes. Surface mount and vertical mount versions are also available.

Right angle pin strip with staggered PC tails, mounting holes and center latch

### **SINGLE ROW BACK-TO-BACK MICROSTRIPS**



.050" pitch single row surface mount back-to-back microstrip